


# Dool to be HOME

Decorate. Design. Unwind.



#### Straightline Heating Serving Syracuse, Cortland, and Auburn.

- Forced Air Furnace Installation (Oil, Propane, & Natural Gas)
  - Installation
  - Air Conditioning Installation
- New Home Construction (Design and Build)

- Ductless Split A/C

Call Bryan at:

315-430-5492 | blstraightlineheating@gmail.com

### SAVE THE DATE!

REAL ESTATE & CONTENTS AUCTION

### Saturday, July 10 at 10AM 11 Nixon Ave., Homer, NY 13077


One of the Largest Lots on the Street Broker Participation Is Always Welcomed Watch for Further Details in the Cortland Standard and on zandrauctions.com bzogg0377@gmail.com

COVID 19 REGULATIONS STRICTLY ENFORCED!


Z and R Auction Co. Brent J. Zogg, Real Estate Broker & Auctioneer 4716 NYS Route 41 • Cortland, NY 13045 • 607-745-7375 "Everything we touch turns to sold!"







### Real Estate Corner



### 7 tips for staging your home

**Cortland County Board of Realtors®** - The Voice of Real Estate

The first step to getting buyers to make an offer on your home is to impress them with its appearance so they begin to envision themselves living there. Here are seven tips for making your home look bigger, brighter, and more desirable.

1. Start with a Clean Slate

Before you can worry about where to place furniture and which wall hanging should go where, each room in your home must be spotless.

2. Stow Away Your Clutter

It's harder for buyers to picture themselves in your home when they're looking at your family photos, collectibles, and knickknacks. Pack up all your personal decorations.

3. Scale Back on Your Furniture When a room is packed with furni-

### **Cortland County Board of Realtors**

ture, it looks smaller, which will make buyers think your home is less valuable than it is.

4. Rethink Your Furniture Placement

Highlight the flow of your rooms by

arranging the furniture to guide buyers from one room to another.

5. Add Color to Brighten Your Rooms

Brush on a fresh coat of warm, neutral-color paint in each room. Ask your Realtor®, local listings, CCBR Affiliate real estate agent for help choosing the right shade. Then accessorize.

6. Set the Scene

Lay logs in the fireplace and set your dining room table with dishes and a centerpiece of fresh fruit or flowers. Make your bathrooms feel luxurious by adding a new shower curtain, towels, and fancy guest soaps (after you put all your personal toiletry items out of sight). Judiciously add subtle potpourri, scented candles, or boil water with a bit of vanilla mixed in. If you have pets, clean bedding frequently and spray an odor remover before each showing.

### 7. Make the Entrance Grand

Mow your lawn and trim your hedges and turn on the sprinklers for 30 minutes before showings to make your lawn sparkle. If flowers or plants don't surround your home's entrance, add a pot of bright flowers.

For more information, to find a local Members or Appraisers, please visit www.cortlandmls.com.

### 4 steps to patch up drywall

If you want to repair dents and shallow holes in drywall, here are four simple steps to ensure you get the best possible result.

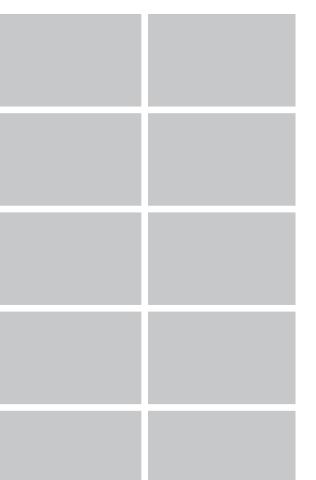
- Sand down the edges. This step ensures the wood putty or spackling compound adheres to the wall. Use a fine-grit sandpaper (120 or 150) to lightly sand the area around the hole.
- Clean the surface. Once you finish sanding, vacuum up dust and debris clinging to the wall, then wipe down the area with a damp cloth. Be sure to let the wall dry completely before you apply the filler and paint.
- Apply enough product. Use a trowel to completely fill the hole with wood putty or spackling compound. The product should overflow slightly around the edges. Once it dries, you can sand down the filler until it's smooth and blends in with the wall. If the hole isn't completely filled, you'll need to repeat this step until the surface is even.
- Repaint the entire wall. While it might be tempting to only paint the affected area, the repair work will likely be noticeable if you do. For seamless results, take the time to repaint the entire wall.

To find all the materials you need to complete this repair, visit your nearest hardware or home improvement





# Shining a light on solar shades




From blinds and curtains to shutters and drapes, there's no shortage of materials that can be used to enhance the look of your windows. One practical option is to install solar shades.

Solar shades are available in a range of opaqueness levels, allowing you to select a loose or tight weave depending on what you use the space for and how much light you need. Visit the stores in your area to find the right product for every window in your home.

Here are some of the benefits of this roll-up window covering.

- They protect against harmful rays. Solar shades are made of a tightly woven fabric designed to block out the sun's UV rays. The perforated material allows you to safely enjoy natural light in your home.
- They offer privacy with a view. Solar shades provide a decent view of the outdoors while preventing others from seeing into your home. They also reduce
- They help conserve energy. Solar shades help keep your home cool on hot days, thereby re-ducing the strain on your air conditioner. This lowers your energy bills and helps protect the environment.





on a wooded lot! S1342142

> \$289,900 Nicki Wynn



State-of-the-art, huge and historic home with breathtaking backyard, pool and a lot more!


\$449,000 Nicki Wynn



Stunning Tudor with Ranch style home.

\$639,900

Terry Howell



Secluded property in just over 28 acres of wooded land that was previously used for Froggy Bottom Raceway S1341218

> \$132,900 Pamela Cullip



features for enterntaining including an awesome stone pizza oven! S1342255

\$309,000 Tim Alger



Spacious 2-unit multi-family home in a great commuter location, fantastic owmer occupied or great investment!

\$147,000 Nicki Wynn



Yaman

423-1369

315-727-9917

Karina Murphy

Salesperson 379-9815

"The Premier Name in Real Estate" (607) 753-9644

For a complete list of homes for sale, visit: www.yaman.com





Assoc. Broke

423-2385

Joan

Assoc. Broker **275-7072** 





Assoc. Broke

Tracy Koenig

423-9745

Becca

Salesperson 591-3301



Assoc Broke

423-6766

Sandy Ludwig

745-5181





423-7800

Connie Mack

745-8802

Ashley Warfield

Salesperson 745-8531



Davi

McCarty

591-3469

Pam Williams

745-3731



AGENT OF THE MONTH

FOR MAY

Colleen Nash

315-560-8299













Barn with lots of potential uses in just above 1 acre of land. S1341423

\$100,000

**MORAVIA** 

Historic home built in 1874 with just

over 7,400 sf of living space situated

on .9 of an acre-truly amazing!

\$498,500

Tim Alger

**TAYLOR** 

Peaceful and quiet country

home situated in just over

half an acre!

\$127,800

Amy Cobb

CORTLANDVILLE



Lake Gerry with features that are perfect for entertaining!

> \$74,500 **Ashley Warfield**



Adorable Cape Cod home just a few minutes from Homer and Cortland. S1339560

> \$139,000 Pam Williams




3BR home w/hdwd floors, cathedral ceilings, natural light nearby to state land! \$1309737

> \$169,900 Pam Williams

Assoc. Broker Sales Manager 745-3942 227-0532 185 Clinton Avenue, Cortland, NY 13045

Broyles

## Ways to modernize in your kitchen



Does your kitchen look like it's from another decade? Unless you're going for a vintage esthetic, it's time to bring the space into the 21st century. Here are five ways you can modernize the appearance of your kitchen.

#### 1. Flooring

As a gathering place in your home, the kitchen's floor gets a lot of wear. If yours is faded, scratched or stained, you have two options. Either you can repair it — swap out cracked tiles or sand and varnish hardwood — or replace the entire surface. To help you make a decision that suits your needs and budget, seek advice from a professional.

#### 2. Paint

Whether the colors in your kitchen are out-dated or the walls have faded over time, a fresh coat of paint is an affordable way to breathe new life into a space. Consider repainting the cabinets as well as the walls. You can easily add a modern flair to your kitchen by choosing a second, bolder color for the island or lower cabinets.

#### 3. Countertops

Even if the material is timeless, years of preparing meals on them can leave kitchen countertops looking a little worse for wear. Replacing them with a pristine surface can instantly change the look of the room. Visit specialized stores in your area to discover the wide range of materials, colors and textures available.

### 4. Appliances

The stovetop, oven and range hood, along with the fridge, microwave and dishwasher, are focal points in a kitchen. If yours are scratched, mismatched or outdated, consider selling or donating them so you can invest in newer models. To get the most out of your purchase, be sure to select Energy Star certified appliances or smart devices.

#### 5. Decor

A variety of accessories can be used to transform the look of your kitchen in the blink of an eye. Visit local home decor shops to find curtains, blinds, mirrors, light fixtures and more to provide the wow effect you want. Smaller items such as island centerpieces and plants can be rotated with the seasons to freshen up the space every few months.

From upgrading the sink and faucet to replacing cabinet hardware and installing a new backsplash, there are plenty of ways to modernize your kitchen. For best results, enlist the help of an interior designer.



4070 West Rd. (Rt. 281) Cortland, NY 13045 607-753-6766 • www.hagerealestate.com

### **MAY TOP AGENTS**



Jason





Marie John

### **TEAM HAGE... Top Agents - Top Service** We Sell Results -Not Promises!

**Selling?** Highest & Best Price for your home! **Buying?** Interest rates are still at a historic low!



**VIRGIL** 

2012 ALPHA CIRCLE RENOVATED CONDO \$210,000 MLS# S1339962 CALL SALLY



17 WOODCREST DR. 3 BEDROOMS
RAISED RANCH W/FULL BASEMENT \$PACIOUS LOT PARTIALLY FENCED \$139,000 MLS# \$1342764 CALL MARIE

YOUR GUIDE TO PROPERTIES FOR SALE THROUGHOUT **CORTLAND** COUNTY & CENTRAL NY...

/ BROWSE OUR WEBSITE AT YOUR **CONVENIENCE** HAGEREALESTATE.COM

CHECK OUR

QUESTIONS? SHOWINGS? 607-753-6766 | EMAIL@ HAGEREALESTATE.COM OR CONTACT ANY OF OUR AGENTS

FEATURED HOME!

40 YEARS OF SUCCESS AT WORK FOR YOU!

# **CORTLANDVILLE**

3985 HIGHLAND RD. ON 1.79 ACRES, MANY UPDATES THROUGHOUT WON'T LAST \$315,000 MLS# S1331403 CALL SALLY

**CORTLANDVILLE** 



GREAT OPPORTUNITY TO BUILD BORDERS POND & OVERLOOKS GOLF COURSE \$23,000 MLS# \$1325049
CALL JERRY



**CORTLAND** 

GREAT INVESTMENT OPPORTUNITY \$149,900 MLS# \$1342626 **CALL SEAN** 

SUMMERHILL



388 SALT RD. HOBBY FARM ON 56.95 ACRES BARN W/FINISHED LOFT 2 PONDS/SOLAR PANEL FOR POWER \$179,900 MLS# \$1342749 CALL SALLY

### TEAM HAGE IS YOUR **BEST CHOICE!** AT HAGE, WE ARE **COMMITTED** TO GETTING YOU THE **HIGHEST** AND BEST **PRICE** FOR YOUR

THINKING ABOUT SELLING?

PROPERTY IN THE **SHORTEST** TIME POSSIBLE!

WE SELL RESULTS - NOT PROMISES! WHETHER YOU CALL US FIRST OR LAST, YOU'LL SOON DISCOVER THAT WE'RE YOUR BEST CHOICE.

> CONTACT US TODAY AT 607-753-6766 email@hagerealestate.com







John Aspinwall 607-283-6200 607-745-8748



607-423-0888



585-729-2645

Jaimie Beers 607-283-6324



Sean Mack Lic.Assoc. RE Broke 607-745-0200



Sally Kurtz 607-345-5353



JoAnn Zech Lic.Assoc. RE Broke 607-423-4663



Deanna Daley 607-345-7036



Principal Broke 607-423-4243