

Dool to be HOME

Decorate. Design. Unwind.





Photos by MetroCreative

How to make the best offer in a sellers' market

Provided by the Cortland County Board of Realtors® - The Voice of Real Estate

You've worked with a Realtor® to scour the listings, toured what feels like a million houses and finally found it: the house you want to call home. The next step is to make your purchase offer, and if you are like most people, the prospect can be quite intimidating. In a seller's market, there can be even more pressure on the buyer to submit an impressive bid. So how can you make sure that the offer you submit is the one that is accepted?

"In a seller's market, home prices are a bit higher, and inventory is lower," said Tracy Koenig, CCBR President. "This means you are more likely competing with multiple bidders. In a competitive market like this, buyers need every advantage they can get, and working with a Realtor® to make the best purchase offer is a smart move." And believe it or not, the bid with the highest price is not always the one that wins.

"Of course sellers want to get the best price for their home, but that isn't always the deciding factor," said Koenig. "Eliminating or reducing the number of contingencies with your bid, through things like pre-offer inspections, can also help make your offer stronger. The bid that causes the least amount of hassle for the seller is the one that will probably win."

That doesn't mean, however, that you should just submit a below market offer with no contingencies. "This is not the time to make a lowball offer," said Koenig. "When you are going up against more than one po-



tential buyer, it's the time to put your best foot forward." This might be your one chance to convince the owner to sell their home to you, so it's all the more important to submit your best possible purchase offer."

If you can pay cash for your home, chances are your bid will be accepted. Sellers appreciate all-cash offers as they usually mean a quick, streamlined purchase. Financing issues, such as delays in mortgage approval or getting funds moved from the buyer's bank account, are the primary causes of delays in the closing process. If a seller can avoid a lengthy or complicated process by choosing an all-cash buyer they likely will.

For most people, however, a cash offer isn't a possibility, and you'll need to qualify for some variety of mortgage financing. If this is your situation, Koenig recommends getting preapproved for a mortgage before you begin the search process. "With loan preapproval, you'll be able to make a solid commitment to buy, and your offer will be more appealing to the seller," said Koenig.

And of course, the most important thing that you can do to give yourself an advantage is to hire a Realtor®. "Realtors® have real insights and unparalleled knowledge of your local market and can help you navigate the complicated home buying process," said Koenig.

For more articles, to find a local Realtor®, CCBR Affiliate Member, Appraiser or local listings, please visit www.cortlandmls.com.



Make your move easy with a LOCAL BANK.



utilized to create an awe-inspiring interior. Reclaimed wood serves both aesthetic and practical purposes. Visually stunning, reclaimed wood also is a great way to make use of old-growth forest wood. Why is that significant? According to the United States

Forest Service, just 3 percent of

old-growth forest has survived

ued building material while also providing environmental benefits.

rial, but the pine utilized today comes from trees that are cut down when they're young. Reclaimed wood taken from old or demolished homes built with old-growth forest wood offers access to this highly val-

Reclaimed wood can be in-

claimed wood is a simple project that won't affect the existing design of a home's interior. A living room or home office can be given a whole new look with the addition of an accent wall made from reclaimed wood.

• Furniture: Reclaimed wood also can be put to use, or reuse, as furniture. A home office desk made from reclaimed wood can be both stunning and sturdy, while end tables and coffee tables made from reclaimed wood can add some unique

• Kitchen islands: Homeowners who aspire to have a farmhouse kitchen can consider reclaimed wood when creating their kitchen islands. Reclaimed wood can be used to make the body of the island, complete with cabinets and drawers, that sits beneath the countertop where cooks will prepare their meals.







Farmhouse frenzy

The style that's taken over home design

Farmhouse style homes are having a moment. A 2020 survey from Homes.com asked more than 5,000 adults across the United States about their favorite house style from a list that included bohemian craftsman, mid-century modern ranch, French chateau, and Tudor, among others. Modern farmhouse was the runaway winner, as participants in 42 of the 50 states indicated this simple, cozy style was their favorite.

Home renovation projects can help homeowners put their own unique stamp on their homes, and such projects can be both aesthetic and functional in nature. The following are some farmhouse design elements homeowners can consider as they look to transform their home interiors with this popular style in mind.

• EXPOSED BEAMS: Exposed beams instantly evoke images of a farmhouse. The home improvement experts at BobVila.com note that this rustic renovation project can utilize real wood or faux beams that look like the real thing. Decorative beams that have nothing to do with a home's structural integrity can be installed by skilled do-it-yourselfers. However, even faux beams are heavy, and BobVila.com recommends homeowners have an engineer assess their existing structure prior to installation.

• DISTRESSED WOOD FINISHES: Distressing is designed to make something look less than perfect. Distressed wood finishes can be found throughout many farmhouse style homes. Furniture and picture frames can provide the distressed look farmhouse fans are looking for. This is a relatively inexpensive project that many homeowners can tackle on their own after watching some online tutorials that recommend the right tools and techniques to get the job done right.

• KITCHEN SINK: Many components combine to create a truly classic farmhouse kitchen. But perhaps no component is more essential than the classic farmhouse sink. The renovation experts at HGTV note that a classic farmhouse sink features a deep, wide basin. Farmhouse sinks are large enough to handle all the dishes that come after a big family meal. Old-fashioned porcelain sinks are worth consideration by homeowners who want their kitchen sinks to evoke a traditional farmhouse feel.

• COUNTERTOPS: HGTV recommends butcher block countertops for homeowners who favor European farmhouse style. Homeowners overhauling their kitchens to create a farmhouse feel should consider installing a large island with a walnut butcher block countertop for an authentic farmhouse feel.

Farmhouse style homes are wildly popular. Some simple renovations can help homeowners with a fondness for farmhouse style bring this classic look into their homes.

SOLD on Cortland County & Central NY!

4070 West Rd. (Rt. 281) Cortland, NY 13045 607-753-6766 • www.hagerealestate.com

UNE TOP AGENTS



Marie





Sally Jason

TEAM HAGE... **Top Agents - Top Service** We Sell Results -Not **Promises!**

Selling? Highest & Best Price for your home! **Buying?** Interest rates are still at a historic low!

CORTLAND



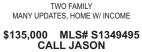
HARDWOOD FLRS THROUGHOUT DECK W/LARGE FENCED IN YARD, WON'T LAST \$115,000 MLS# \$1349112 CALL MARIE

HOMER

22 CHERRY ST. 1ST FLOOR LAUNDRY

ENCLOSED PORCH \$107,500 MLS# \$1331317 **CALL JERRY**

HOMER



15 S. FULTON ST.

CINCINNATUS



5698 STATE ROUTE 23 MAKE IT YOUR OWN LOCATED ON 2.70 ACRES \$119,000 MLS# \$1345028

YOUR GUIDE TO PROPERTIES FOR SALE THROUGHOUT **CORTLAND** COUNTY & CENTRAL NY...

OUR WEBSITE AT YOUR CONVENIENCE

HAGEREALESTATE.COM

CHECK OUR FEATURED HOME!

QUESTIONS? SHOWINGS? 607-753-6766 | EMAIL@ HAGEREALESTATE.COM OR CONTACT ANY OF OUR AGENTS

40 YEARS OF SUCCESS AT WORK FOR YOU!

HOMER



5613 ROUTE 11 \$275,000 MLS# \$1346260 CALL SALLY

CORTLAND



WELL MAINTAINED HOME FENCED IN YARD W/ GARAC \$119,900 MLS# S1346138 CALL JERRY

CUYLER



LOCATED ON 2.7 ACRES
ERED DECK AND MUCH MORE \$174,900 MLS# S1349458 CALL JASON

LANSING



341 RIDGE RD GREAT LOCATION
INCLUDES WELL MAINTAINED HOUSE ON 1.3 ACRES

\$1,200,000 MLS# S1343763 CALL JOHN

YOU THE **HIGHEST** AND BEST **PRICE** FOR YOUR PROPERTY IN THE **SHORTEST** TIME POSSIBLE! WE SELL RESULTS - NOT PROMISES!

THINKING ABOUT SELLING?

TEAM HAGE IS YOUR

BEST CHOICE! AT HAGE, WE ARE

COMMITTED TO GETTING

WHETHER YOU CALL US FIRST OR LAST, YOU'LL SOON DISCOVER THAT WE'RE YOUR BEST CHOICE.

CONTACT US TODAY AT 607-753-6766 email@hagerealestate.com



607-423-4278 607-283-6200



John Aspinwall 607-745-8748

Marie Ferro

607-423-0888

Mary Lee Faucher Lic. RE Slsp.

585-729-2645

Lic. RE SIsp

607-283-6324

Lic.Assoc. RE Broker

607-745-0200

Sally Kurtz

607-345-5353

JoAnn Zech


607-423-4663

Deanna Daley

607-345-7036



607-423-4243



Tips for installing wood siding

1. Properly fasten the siding

You must use the correct type of fasteners to prevent your wood siding from buckling or becoming stained. In addition, uspriate number of fasteners and properly positioning each one will keep your siding looking its best for years to come.

2. Stain the wood

Stain helps protect wood siding from rot and deterioration. That's why it's important to apply it to any bare wood and along all cut and planed surfaces, even if they won't be visible after the siding is installed. In addition, wood siding should be refinished every five years to prevent premature aging.

3. Create an air gap

It's important to leave a small gap between the wood siding and the exterior wall. This allows moisture and warm air to circulate and escape. Without a gap, there would be a risk of water seeping in and damaging the wood.

4. Install flashing

You should install flashing both above and below all windows. This will help prevent water and snow buildup from compromising the integrity of your wood siding.



Great 2-story home that has lots of character, beautiful hardwood floors, lots of windows for natural light!

\$129,000

CINCINNATUS

Large home needs some updates on a desirable dead end street near many local amenities.

> \$79,000 Pamela Cullip



Spectacular country cottage at Lake Gerry with features that are perfect for entertaining! \$64,000






Spacious and move-in ready ranch home with a double lot situated on a quiet street! S1348249

\$149,900



Spacious 2-unit multi-family home in a great commuter location, fantastic owmer occupied or great investment!

\$147,000



in a private location with access to





REAL ESTATE

"The Premier Name in Real Estate" (607) 753-9644

For a complete list of homes for sale, visit: www.yaman.com



Howell

Jamie Principal Broker 423-1369





Quinlan



Ludwig





Mack

Ashley Warfield

745-8531

Nash







AGENT OF THE MONTH











Wynn Assoc. Broker

5BR/2.5BA west end home on a quiet cul-de-sac and close to shopping and services. S1342875

PRICE REDUCED

Great business opportunity in this high visibility location along the Cayuga Wine Trail. \$1335783

\$127,000

CORTLAND

Wonderful ranch on a quiet

cul-de-sac and conveniently

located to I-81 N/S!

\$210,000

Linda Muirhead CORTLAND

\$134,900



Cute country 3BR/1BA home sits on just over an acre and loctaed just outside of town! S1336719

\$114,500 **Ashley Warfield**



Barn with lots of potential uses on just above 1 acre of land.

S1341423 \$100,000





S1338834 \$125,000

Karina Murphy

185 Clinton Avenue, Cortland, NY 13045

Salesperson Salesperson 591-3301 227-0532

Broyles